
PEARSON

Guide to Pearson Test of English General

Level 2 (Intermediate)



November 2011 Version 5

© Pearson Education Ltd 2011. No part of this publication may be reproduced without the prior permission of Pearson Education Ltd.

Ofqual Accreditation

Pearson Test of English General (PTE General) tests are accredited as 'ESOL International' qualifications by the regulators of external qualifications in England, Wales and Northern Ireland (Ofqual, the Welsh Assembly Government and CEA respectively).

ESOL International qualifications are designed for candidates who are not native speakers of English and who wish to achieve a high quality, internationally recognized qualification in English that is available and recognized world-wide and, at the highest level (NQF level 3 / CEF C2), candidates who are preparing for entry to higher education or professional employment in the UK or elsewhere.

ESOL International qualifications are designed to reference the descriptions of language proficiency in the Common European Framework of Reference for Languages (CEF). The levels in the CEF have been mapped to the levels in the National Qualifications Framework for England Wales and Northern Ireland (see, *Pathways to Proficiency: the alignment of language proficiency scales for assessing competence in English Language*, DFES / QCA, 2003).

In the process of accreditation the six levels of PTE General have been allocated to levels of the National Qualifications Framework. PTE General tests are accredited under the following titles in the UK:

PTE General level	Accredited title	Accreditation number
PTE General A1	Edexcel Entry Level Certificate in ESOL International (Entry 1)	500/1903/X
PTE General 1	Edexcel Entry Level Certificate in ESOL International (Entry 2)	500/1962/4
PTE General 2	Edexcel Entry Level Certificate in ESOL International (Entry 3)	500/1961/2
PTE General 3	Edexcel Level 1 Certificate in ESOL International	500/1926/0
PTE General 4	Edexcel Level 2 Certificate in ESOL International	500/1964/8
PTE General 5	Edexcel Level 3 Certificate in ESOL International	500/1963/6

Contents

	Page
Introduction to the guide	1
Who is it for?	
What is in the guide?	
1. Introduction to Pearson Test of English General	2
Overview	
Key features	
2. Preparation	5
What resources can I use to prepare test takers for PTE General?	
Other resources	
3. Scoring	7
Overview of scoring	
Common European Framework of Reference for Languages	
4. Test format	10
Overview	
5. Description of item types	12
Written test	
Spoken test	

Contact us

Introduction to the guide

Who is it for?

The *Guide to Pearson Test of English General* is designed for anyone preparing students for the test or who wants to learn more about it.

What is in the guide?

This guide contains five key parts:

An introduction to Pearson Test of English General including what it is, how it has been developed, who takes it and the skills tested. Key features of the test are outlined, including realistic themes, authentic sources and integrated skills. Information about test delivery and test results is also given.

The second part gives an outline of preparation resources that will be made available.

The third part provides general information about scoring within the test and the relationship between PTE General and the Common European Framework of Reference for Languages: Learning, Teaching and Assessment (CEF) (Council of Europe, 2001).

In the fourth part an overview is provided of the formats of the spoken and written tests.

The final part of the guide gives an explanation of each section within the written and spoken tests at Level 2. This includes a description of the item types, skills assessed, tasks, objectives, timings and stimulus information. In addition, details about scoring and the marking criteria are presented.

1. Introduction to Pearson Test of English General

Overview

What is Pearson Test of English General?

PTE General is an assessment solution at six different levels (A1, 1, 2, 3, 4 and 5) designed to assess and accredit general English language proficiency. These tests are provided in partnership with Edexcel Limited, the largest UK awarding body for academic and vocational qualifications. Edexcel Limited is the official awarding body for PTE General.

The tests are recognized globally and are accepted by universities, employers and national education authorities in many countries as evidence of a required standard of English.

Development of PTE General

PTE General is the revised suite of tests formerly known as the London Tests of English. The changes to the tests were based on extensive consultation with test centers, teachers and test takers in a number of countries. The revision process was monitored at every stage by an independent Technical Advisory Group (TAG) made up of some of the world's leading language testing experts (further information about the TAG is available within the research area of pearsonpte.com/research/Pages/home).

During the revision process, the descriptors within the Common European Framework of Reference for Languages (CEF) (Council of Europe, 2001) were used to guide the writing of the specification for each item type in the test and to describe the required performance of test takers at each CEF level (A1, A2, B1, B2, C1 and C2). In relating the test scores to the CEF, Pearson follows the procedures as recommended in the Council of Europe manual *Relating Language Examinations to the Common European Framework of Reference for Languages: Learning, Teaching, Assessment (CEFR)*, available at http://www.coe.int/T/DG4/Linguistic/Manuel1_EN.asp.

Who takes PTE General?

PTE General is intended for learners of English who are speakers of other languages (ESOL). At the different levels the test items do not require any prior knowledge of the world beyond what people may need at a comparable level in their own language to function in their social, academic or professional life.

Children younger than 14 may prefer to sit tests from the suite of Pearson Test of English Young Learners, information for which is available at pearsonpte.com/PTEYOUNGLEARNERS.

What skills are tested?

PTE General assesses the four skills: listening, reading, speaking and writing. Test takers are required to successfully complete real life tasks, such as writing messages, understanding talks and presentations, understanding newspaper articles or participating in conversations.

The skills are tested at the six levels matched to the descriptors in the Common European Framework of Reference for Languages, A1 to C2 (see part 3 Scoring, Common European Framework of Reference for Languages).

Key features

Realistic themes, authentic sources and tasks

The item types in each PTE General test are grouped together around topics referred to as themes. These are used in item types across language skills, for example listening and reading or reading and writing. Themes in levels A1-2 tend to relate to familiar and routine matters, such as home and shopping. At levels 3-5 they can be more abstract, such as global issues like pollution and conservation. The written component of the test contains three themes and the spoken part two. Sections 7 and 8 in the written part are thematically linked. Sections 12 and 13 in the spoken part are related by theme.

Most of the texts used to assess reading and listening, particularly at levels 3-5, are authentic. They are sourced, for example, from books, magazines, newspapers, websites, radio broadcasts, recorded messages and podcasts. Hence PTE General is a measure of real, practical English.

Test takers are asked to listen once to the recordings in Section 1 of the test. In sections 2 and 3 candidates listen twice.

Integrated skills

PTE General incorporates integrated skills. This is important because when communicating in English, students are often required to combine several language skills to perform a task, for example listening to information and writing about what is heard.

Test delivery

Scheduled test sessions are in May, June and December. PTE General consists of a written paper-based test and a spoken test, which are delivered through a number of registered centers in over 30 territories globally.

Registered test centers delivering PTE General are typically schools, language schools and colleges. Each prospective center is required to provide evidence to ensure that the tests will be conducted according to the regulations as part of registering to become a test center. In some territories there are locally based agents or representatives.

Information about test session dates, test center locations, registering to take PTE General or registering to become a test center is available at pearsonpte.com/TestCenters/Pages/Resources.

Test results

Test results are made available five to eight weeks after the date that the test was taken. Test centers can view results of test takers they have registered via Edexcel Online, our secure online results service. This service is made available to most test centers upon approval to deliver PTE General. Alternatively, results can be delivered by secure post if required.

Two to three weeks after receipt of results, test centers will receive test certificates.

Test structure

PTE General consists of a written and a spoken test.

The written test is made up of nine sections at all levels and assesses listening, reading and writing.

Written test (all levels)		
Sections	Skills	
1	Listening	
2	Listening and writing	
3	Listening	
4–7	Reading	
8–9	Writing	

The spoken test consists of three sections at levels A1 and 1, and four sections at levels 2–5. It assesses speaking.

Spoken test (A1-1)		
Sections	Skills	
10	Speaking	
11	Not featured at these levels	
12	Speaking	
13	Speaking	


Spoken test (2–5)		
Sections	Skills	
10	Speaking	
11	Speaking	
12	Speaking	
13	Speaking	

2. Preparation

What resources can I use to prepare test takers for PTE General?


Tutorial

The *PTE General Tutorial* provides an interactive tour of the test to give you a detailed overview of the tasks and skills assessed at each of the six levels.



Skills Booster

The *PTE General Skills Boosters* offer guided practice of tasks within the test, grammar and vocabulary activities, a writing guide and five practice tests. They can be purchased at levels 2–5 and consist of a Teachers' Book, Students' Book and audio CD.




Skills Pod

The *PTE General Skills Pod* recommends over 100 published general ELT courses that provide material for teachers to use with test takers to develop skills assessed within the test.



Practice Tests

Three practice tests at most levels with audio, transcripts and answer keys are available to download for free.



Test Tips


Over 50 test tips are provided for teachers preparing test takers for PTE General at all levels.



Other resources


Score Guide

The *Score Guide* gives detailed information about how sections of PTE General are scored and provides written and spoken samples of test taker performance with commentary for selected tasks.



Test Center Handbook

The *Test Center Handbook* guides test centers through the process of registering for and administering the test. .



All resources listed and others are available from the Pearson Tests of English website at www.pearsonpte.com/resources/Pages/home.

3. Scoring

Overview of scoring

The PTE General written test is scored out of 75 and the spoken paper out of 25.

Figure 1 shows the sections, skills tested and the maximum number of score points that can be achieved for the written paper at levels A1-5.

Sections	Skills	Score points
1	Listening	10
2	Listening and writing	10 (5 listening, 5 writing)
3	Listening	10
4	Reading	5
5	Reading	5
6	Reading	8
7	Reading	7
8	Writing	10
9	Writing	10
Total		75

Figure 1. Distribution of score points: written test (all levels)

Figure 2, on the next page, shows the sections, skills tested and the maximum number of score points that can be achieved for the spoken test at levels A1 and 1, and levels 2–5.

Detailed information about scoring is available within the $Score\ Guide$ at pearsonpte.com/PTEGeneral/Pages/PTEGeneralScoreGuide.

Sections	Skills	Score points
Levels A1 - 1		
10	Speaking	25 score points in total;
12	Speaking	distributed across the marking criteria
13	Speaking	marking criteria
Total		25
Levels 2-5		
10	Speaking	
11	Speaking	25 score points in total; distributed across the
12	Speaking	marking criteria
13	Speaking	
Total		25

Figure 2. Distribution of score points: spoken test (A1-1; 2-5)

Common European Framework of Reference for Languages

The six levels of PTE General have been designed to be aligned to the Common European Framework of Reference for Languages (CEF), a widely recognized benchmark for language ability. The CEF includes a set of language levels defined by descriptors of language competencies. The alignment process as described in the manual (Council of Europe, 2009) distinguishes a number of activities (specification, familiarization, standardization training/benchmarking, standard setting and validation). Although Pearson has gone through these activities, continual validation work is carried out using the most recent administrations of the test.

The framework was developed by the Council of Europe (2001) to enable language learners, teachers, universities and potential employers to compare and relate language qualifications gained in different educational contexts.

The CEF describes language proficiency in listening, reading, speaking and writing on a six-level scale, grouped into three bands: A1–A2 (Basic User), B1–B2 (Independent User), C1–C2 (Proficient User). Figure 3 overleaf indicates what students should be able to do at different CEF levels relevant to PTE General.

Students at this level:	Council of Europe levels	PTE General
Can understand with ease virtually everything heard or read. Can summarize information from different spoken and written sources, reconstructing arguments and accounts in a coherent presentation. Can express him/herself spontaneously, very fluently and precisely, differentiating finer shades of meaning even in more complex situations.	Proficient User C2	Level 5 Proficient
Can understand a wide range of demanding, longer texts and recognize implicit meaning. Can express him/herself fluently and spontaneously without much obvious searching for expressions. Can use language flexibly and effectively for social, academic and professional purposes. Can produce clear, well-structured, detailed text on complex subjects, showing controlled use of organizational patterns, connectors and cohesive devices.	Effective Operational Proficiency Proficient User C1	Level 4 Advanced
Can understand the main ideas of complex texts on both concrete and abstract topics, including technical discussions		
in his/her field of specialization. Can interact with a degree of fluency and spontaneity that makes regular interaction with native speakers quite possible without strain for either party. Can produce clear, detailed text on a wide range of subjects and explain a viewpoint on a topical issue giving the advantages and disadvantages of various options.	Vantage Independent User B2	Level 3 Upper Intermediate
Can understand the main points of clear standard input on familiar matters regularly encountered in work, school, leisure, etc. Can deal with most situations likely to arise while travelling in an area where the language is spoken. Can produce simple connected text on topics which are familiar or of personal interest. Can describe experiences and events, dreams, hopes and ambitions and briefly give reasons and explanations for opinions and plans.	Threshold Independent User B1	Level 2 Intermediate
Can understand sentences and frequently used expressions related to areas of most immediate relevance (e.g. very basic personal and family information, shopping, local geography, employment). Can communicate in simple and routine tasks requiring a simple and direct exchange of information on familiar and routine matters. Can describe in simple terms aspects of his/her background, immediate environment and matters in areas of immediate need.	Waystage Basic User A2	Level 1 Elementary
Can understand and use familiar everyday expressions and very basic phrases aimed at the satisfaction of needs of a concrete type. Can introduce him/herself and others and can ask and answer questions about personal details such as where he/she lives, people he/she knows and things he/she has. Can interact in a simple way provided the other person talks slowly and clearly and is prepared to help.	Breakthrough Basic User A1	Level A1 Foundation

Figure 3. CEF Descriptors relevant to PTE General © Council of Europe

4. Test format

Overview

The overall timing for the written test at Level 2 is **1 hour and 35 minutes**. The information in Figure 4 indicates for sections of the written test at Level 2: the skills assessed, item types, objectives and the maximum number of score points awarded.

Written test

Sections	Skills	Item types	Objectives	Score points
1	Listening	3-option multiple choice	To assess ability to understand the gist of short spoken utterances	10
2	Listening and writing	Dictation	To assess ability to understand an extended utterance by transcribing a spoken text	5 listening 5 writing
3	Listening	Text, note completion	To assess ability to extract specific information from extended spoken texts	10
4	Reading	Gap fill 3-option multiple choice	To assess ability to understand the purpose, structure and main idea of short written texts	5
5	Reading	3-option multiple choice	To assess ability to understand the main ideas in an extended written text	5
6	Reading	Open-ended question	To assess ability to understand the main points of short written texts	8
7	Reading	Text, note completion	To assess ability to extract specific information from an extended written text	7
8	Writing	Write correspondence	To assess ability to write a piece of correspondence (70–90 words)	10
9	Writing	Write text	To assess ability to write a short text from own experience, knowledge or imagination (100–150 words)	10
Total				7 5

Figure 4. Level 2 (Intermediate) written test

The overall timing for the spoken test at Level 2 is **7 minutes**. The information in Figure 5 indicates for sections of the spoken test at Level 2: the skills assessed, item types, objectives, timing and the maximum number of score points awarded.

Spoken test

Sections	Skill	Item types	Objectives	Timing	Score points
10	Speaking	Sustained monologue	To assess ability to speak continuously about matters of personal information and interest	1.5 minutes	
11	Speaking	Discussion	To assess ability to discuss a concrete issue	2 minutes	25 score points in
12	Speaking	Describe picture	To assess ability to speak continuously about a picture and interpret some aspect of it	1.5 minutes	total; distribute d across the marking criteria
13	Speaking	Role play	To assess ability to perform and respond to language functions appropriately	2 mins	
Total				7 minutes	25

Figure 5. Level 2 (Intermediate) spoken test

5. Description of item types

Written test

This part of the guide presents a description of the item type within each section of the written test. This includes what it tests, what test takers have to do, the item type objective, stimulus information and details on scoring.

Section 1

Listening

3-option multiple choice

Section 1 comprises a *3-option multiple choice* item type. It assesses listening skills. It tests ability to understand the gist of short spoken utterances.

This is the Pearson Test of English General Level 2. This test takes 1 hour and 35 minutes.
Section 1
You will have 10 seconds to read each question and the corresponding options. Then listen to the recording. After the recording you will have 10 seconds to choose the correct option. Put a cross (x) in the box next to the correct answer, as in the example.
Example: What are the speakers discussing?
B a book they have both read
■ C a book by an author they both know
1. What do you learn about Miss Green?
B She doesn't give much homework.
□ C She hates going on courses.
2. Which shop has the speaker just visited?
☑ B a shoe shop
C a music shop
3. How is Tim going to school today?
A by bus
B by bike
C by car
4. Which subject is the speaker going to do next year?
B cookery
☑ C art

5.	Wl	hat d	loes the speaker say about this year's school trip?
	×	A	It will be more exciting than last year.
	X	В	It's a long way to travel.
	×	\mathbf{C}	They have been there before.
6.	WI	hy de	pes Mick shop online?
	×	A	It saves time.
	×	В	It is cheaper.
	×	C	It is enjoyable.
7.	W/I	hw w	rould Ben prefer a holiday in the mountains?
,.	×.	A.	The hotel there is better.
		В	It will be cooler there.
		C	There is more to do.
		_	
8.	Wl	hich	change is going to happen in the school library?
	\times	A	Morning opening times will be later.
	×	В	Students can borrow fewer books.
	×	C	It will now close earlier in the afternoon.
9.	Wl	hich	statement is true?
	×	A	Martha lent Robert a book.
	X	В	Robert borrowed a book from Paul.
	×	C	Paul returned the book to Martha.
10	. W1	here	are the speakers?
	X	A	at a pizza restaurant
	×	В	at a train station
	×	C	at a bus-stop
			(Total 10 marks)

Test takers listen once to ten short recordings, either monologues or dialogues, and answer a single 3-option multiple choice question (or complete a sentence) for each. There are ten questions to answer (or sentences to complete); one per recording.

Objective, stimulus

Objective	Stimulus
To assess ability to understand the gist of short spoken	Short recordings, one or two speakers
utterances by:	Including the following:
- identifying the situation	- transactional conversations
- identifying the speaker's role	- social conversations
- identifying the speakers' relationship	- public announcements
- identifying the topic	Including the following language functions:
- understanding spatial relations	- request for goods or services
- understanding a description	- request for action
- recognizing the function	- request for information
	- factual information
	- expression of feelings
	- offer
	- invitation
	- apology

Scores

This item type is marked as either correct or incorrect. Each correct answer has a weighting of one score point. A maximum of ten score points can be achieved in this section of the test.

Listening and writing

Dictation

Section 2 comprises a *Dictation* item type. It assesses listening and writing skills. It tests ability to understand an extended utterance by transcribing a spoken text.

Sec	tion 2
11.	You will hear a recording about a shop. Listen to the whole recording once. Then you will hear the recording again with pauses for you to write down what you hear. Make sure you spell the words correctly.
	(Total 10 mayles)
	(Total 10 marks)

Test takers listen to one person speaking and write exactly what is heard with correct spellings. The extract is played twice, the second time with pauses, giving time to write down word-for-word what is heard. There is one dictation to complete and one recording.

Objective, stimulus

Objective	Stimulus
To assess ability to understand an extended utterance by transcribing a spoken text	Instructions, news bulletins, announcements, broadcast features and factual information. The extracts are descriptive and contain relatively formal language

Scores

This item type has a weighting of ten score points. A maximum of five score points for listening and five for writing can be achieved in this section of the test.

Listening

Text, note completion

Section 3 comprises a *Text, note completion* item type. It assesses listening skills. It tests ability to extract specific information from extended spoken texts.

Section 3
12-16 You will hear a voicemail message. First, read the notes below then listen and complete the notes with information from the voicemail. You will hear the recording twice.
Example: Message is about a history project
12. The project is about their
13. Maximum number of words:
14. Final date for finishing project:
15. Project must not be presented in
16. Ben and Alex now both own
17-21 You will hear an answer-phone message. First, read the notes below then listen and complete the notes with information from the answer-phone message. You will hear the recording twice.
Example: Message from: Mum
17. Finn's mum will be home a bit
18. They have run out of
19. Finn has to send his Aunt Zoe's
20. Aunt Zoe's address:
21. Finn's dad needs to bring back
(Total 10 marks)
That is the end of the listening section of the test. Now go on to the other sections of the test.

17

Test takers listen twice to two recordings, either a monologue or dialogue, and complete a text or notes for each using the information heard. There are ten gaps to complete; five per task.

Objective, stimulus

Objective	Stimulus
To assess ability to extract specific information from extended spoken texts	One or two speakers giving or exchanging information which requires accurate listening and transcription (e.g., addresses and telephone numbers): Including the following: - transactional conversations - public announcements - recorded messages

Scores

This item type is marked as either correct or incorrect. Each correctly completed gap has a weighting of one score point. A maximum of ten score points can be achieved in this section of the test.

Reading

Gap fill 3-option multiple choice

Section 4 comprises a *Gap fill 3-option multiple choice* item type. It assesses reading skills. It tests ability to understand the purpose, structure and main idea of short written texts.

Section 4
Read each text and put a cross (X) by the missing word or phrase, as in the example.
Example:
Recycling Centre
Please do not put electrical or computerin this area. Contact a member of staff who will be happy to help you.
B machines
C equipment
All college and school students can get a 25%in this store. Student card with photograph needed.
B discount
C products
We are thinking of starting a school chess clubyour name below if you are interested in joining.
B Notice
□ C Sign

Bicycles for hire. £25.00 per half day. A deposit of £50.00 is also required and will beat the end of the session, if the bike is in good order.	
 A given back B paid to us C taken out 	
Thisis only for customers with ten items or fewer. Thank you for your co-operation. Bill Davies (Manager)	
 A supermarket B department C checkout 	
Put all hand luggage in the overhead lockersbags, etc in the aisles, where people may trip over them.	
 A There may be B Be careful of C Do not leave 	
(Total 5 mar)	ks)

Test takers read five short texts, each containing a gap, and choose which of three answer options is the missing word or phrase. There are five gaps to complete; one per text.

Objective, stimulus

Objective	Stimulus
To assess ability to understand the purpose, structure and main idea of short written texts	Texts types include: labels, instructions, signs, notices, menus, advertisements and announcements
main aca of short written texts	mends, deventsements and announcements

Scores

This item type is marked as either correct or incorrect. Each correctly completed gap has a weighting of one score point. A maximum of five score points can be achieved in this section of the test.

Reading

3-option multiple choice

Section 5 comprises a *3-option multiple choice* item type. It assesses reading skills. It tests ability to understand the main ideas in an extended written text.

Section 5

Read the advertisement for Camp Belmont and answer the questions below. Put a cross (x) in the box next to the correct answer, as in the example.

Camp Belmont is one of the oldest day camps in the UK. It was founded 25 years ago by British couple Michael and Margaret Martins. Michael and Margaret had been employed in the USA and thought the idea would work well in the UK too. Within 5 years of opening, Camp Belmont was operating on 10 sites in the London area. This has risen to 16.

Day camps are organized throughout the summer and are open to children and teenagers between 5 and 16. The day campers are placed in groups with others of the same age. The camps are hosted at schools and colleges which would normally be closed in the summer. This allows Camp Belmont to have its day camps on sites that have excellent grounds and facilities, particularly those for sport.

Young people can feel bored in the long summer holidays, especially if parents are working. By attending day camp, they can have fun-filled days in a safe environment and, unlike other summer camps, return home safely in the evening.

Campers usually arrive at about 8.30 am and spend the day doing a range of activities (usually up to 6) – sporting, artistic and adventurous. A special advantage for mum and dad is that pick-up is around 4.30 pm, so times are more or less the same as in a standard school day. Camp is based on a weekly programme, but it is possible to have 3 day programmes and even single day 'taster programmes' to see if young people like the experience.

All the sites have sports halls and indoor swimming pools, if it's too wet or cold for the organized outdoor activities. Camps have their own directors who plan everything and are well-qualified and experienced staff. All camps are regularly inspected. Check out our website for full details

website for full details.		
Example: What do we learn about Camp Belmont?		
\times	A	It's the oldest day camp in the United Kingdom.
\bowtie	В	It's been operating for a quarter of a century.
\boxtimes	\mathbf{C}	It's operated by a company based in the U.S.A.
27. Но	w lo	ng did it take for Camp Belmont to acquire ten sites?
\boxtimes	A	less than 5 years
\boxtimes	В	just over 5 years
\boxtimes	C	more than 25 years

28. W	hy is	it easy for the company to find host sites?
\bowtie	A	There are many schools in the London area.
\times	В	Schools aren't usually open in the summer.
\times	\mathbf{C}	Excellent sporting facilities are available.
29. W	hat's	the main difference between Belmont Camp and other camps?
×	A	There are more facilities.
×	В	Day camp is much safer.
\boxtimes	\mathbf{C}	You don't stay overnight.
30. W	hy de	parents particularly like day camp?
\mathbb{X}	A	The hours are similar to those of school.
×	В	The children can do 6 different activities.
\times	\mathbf{C}	'Taster Programmes' are always on offer.
31. W	hat s	ometimes changes a day camp programme?
\boxtimes	A	a camp inspection
×	В	the weather
\boxtimes	\mathbf{C}	the director's plans
		(Total 5 marks)

Test takers read a text and answer five questions (or complete five sentences) from a choice of three answer options. There are five answers to choose and one text.

Objective, stimulus

Objective	Stimulus
To assess ability to understand the main ideas in an extended written text	Text types include: newspaper articles, magazine articles, leaflets, brochures or website articles

Scores

This item type is marked as either correct or incorrect. Each correct answer has a weighting of one score point. A maximum of five score points can be achieved in this section of the test.

Reading

Open-ended question

Section 6 comprises an *Open-ended question* item type. It assesses reading skills. It tests ability to understand the main points of short written texts.

Sectio	n 6
Read t	he report below and answer the questions.
Wes	ton Wins Again!
west sport been annu	the third year running, Weston College has won the annual Williams Trophy Cup. The cr cup was given by Peter Williams when he retired as Head of Physical Education at ton College after ten years of service. Before this, however, he spent five years teaching t at Minett Academy. The two colleges, only two kilometers apart, have traditionally a sports rivals. With this in mind, Mr Williams decided to celebrate his career with an tall football match. This year Weston won 3-2 in a closely-fought game. Sadly, Mr iams was unable to present the Cup in person, as he was unwell.
Lxam	ple: How often is the Williams Cup Match played?
	go-karting
52. W	/hat is the trophy made of?
3. W	/hich college did Mr Williams first work at?
4. H	ow close are the two colleges to each other?
5. W	/hat prevented Mr Williams from attending this year's match?
•••	

Task

Test takers read two texts and answer eight questions about them using single words or short answers. There are eight questions to answer; four per text.

(Total 8 marks)

Objective, stimulus

Objective	Stimulus
To assess ability to understand the main points of short written texts	Text types include: extended informative text found in newspapers, magazines, leaflets, brochures and website articles

Scores

This item type is marked as either correct or incorrect. Each correct answer has a weighting of one score point. A maximum of eight score points can be achieved in this section of the test.

Reading

Text, note completion

Section 7 comprises a *Text, note completion* item type. It assesses reading skills. It tests ability to extract specific information from an extended written text.

Section 7

Read the article and complete the notes. Write no more than three words from the article in each gap.

Life in the Fast Lane

Have you ever wondered how world champion racing drivers like Lewis Hamilton and Jensen Button started? Well, both began their racing careers in go-karting. One of the best go-kart circuits is Dayside Park Circuit. You are sorted into categories according to age. I was amazed to learn that really young children can drive go-karts. Then they can experience the thrill as a cadet (8-11) or, if older, as a Junior (12-15). And if there are children younger than 8, there is a mini-circuit for 4-7 year olds using electric go-karts and a maximum speed of 7kph. Children get friendly instruction about how to drive and the rules of the circuit, which is built to the highest safety standard. No more than six karts are on the track at one time. The mini-circuit is perfect for families where there is a younger brother or sister, not old enough to be a cadet or a Junior.

Many people go in groups to celebrate birthday parties with their friends. The maximum number in a group is 12, so this breaks down into two 15-minute sessions each and nobody else is allowed on the track when there is a party. You get the use of a protective suit, helmet and gloves. Safety is key and track officials explain the rules and regulations of driving on the track. In addition to parties and advance reservations, you can just go on the day as 'arrive and drive' customers. However, be warned that, doing this, you may face long queues.

Example: Lewis Hamilton and Jensen Button both used to goevery year / annually				
40.	The writer expressed surprise that go-karts were driven by			
41.	Go-karters are classified by their			
42.	The youngest go-karters can't go faster than:			
43.	Having a mini-circuit is especially helpful for:			
44.	Dayside Park is used for special occasions, like:			
45.	All go-karters are given special:			
46.	The problem with not booking beforehand is the possibility of			
	(Total 7 marks)			

Test takers read a text and use information from it to fill seven gaps in a second incomplete text or notes. There are seven gaps to complete, one source text and a second incomplete text or notes.

Objective, stimulus

Objective	Stimulus
To assess ability to extract specific information from an extended written text	Text types include: letters, emails, advertisements, newspaper articles, magazines, websites or textbooks

Scores

This item type is marked as either correct or incorrect. Each correctly completed gap has a weighting of one score point. A maximum of seven score points can be achieved in this section of the test.

Writing

Write correspondence

Section 8 comprises a *Write correspondence* item type. It assesses writing skills. It tests ability to write a piece of correspondence.

Section 8		
Use the information in Section 7 to help		
47. You have read the article on go-kart to go to Dayside Park Circuit with y following information:	ing. Now write an email to a friend inviting him/her ou. Write 70 - 90 words and include the	
say what you can do there		
explain why you would like to go)	
 suggest a date and a time 		
Use your own words.		

1		
I		
		(Total 10 marks)

Test takers write an email, formal or informal letter based on information given in Section 7. There is one text to write (70-90 words). There is a 'tolerated' word limit of 56-99 words for Section 8. If the response is below or over this, test takers will automatically score 0 for the section.

Objective, stimulus

Objective	Stimulus	
To assess ability to write a piece of correspondence	Instructions which include the purpose of the text, the intended content of the message and the recipient. The task gives the test taker the opportunity to express thoughts, describe experiences, feelings and events	

Scores

This item type has a weighting of ten score points.

Written responses (sections 8 and 9) are scored according to **how well** test takers perform against the following criteria:

Range	Has enough language to get by, with sufficient vocabulary to express him/herself with some circumlocutions on topics such as family, hobbies and interests, work, travel and current events
Accuracy	Uses reasonably accurately a repertoire of frequently used 'routines' and patterns associated with more predictable situations
Coherence and cohesion	Can link a series of shorter, discrete simple elements into a connected, linear sequence of points
Orthographic control	Can produce continuous writing which is generally intelligible throughout Spelling, punctuation and layout are accurate enough to be followed most of the time

In addition, performance in this section is scored according to **what** the test taker can do against the following criteria:

Written interaction Can convey information and ideas on abstract as well as concrete topics, check information and ask about or explain problems with reasonable precision

Can write personal letters and notes asking for or conveying simple information of immediate relevance, getting across the point he/she feels to be important

Writing

Write text

Section 9 comprises a *Write text* item type. It assesses writing skills. It tests ability to write a short text from own experience, knowledge or imagination.

Sect	ion 9	9		
10	Cho	ose one of the tonics below and write your ensurer in 100 150 words		
40.	48. Choose one of the topics below and write your answer in 100-150 words. Either:			
	A	Write a brief report about the problem and suggest ways of solving it:	***************************************	
A				

		The traffic is very busy near your school with parents dropping off and picking		
		up their children.		

	Or:			
	В		••••••	
	D	Write an article about what tourists can see and do in your town or city and		
		explain how its tourist facilities could be improved.	***************************************	
		^		
		Dut (52) in 41 - 1		
		Put a cross (☒) in the box next to the task you have chosen.		
		A ⊠ B ⊠		
		Write 100-150 words.	***************************************	

		***************************************	***************************************	

			•••••	

			••••••	

				(Total 10 marks)

THAT IS THE END OF THE TEST

Test takers write a piece of free writing from a choice of two given topics. The form of the response may be:

- factual: blog entry, article, instructions
- critical: review, report, essay
- analytical: essay, analysis of issue or argument, explanation

There is one text to write (100-150 words). There is a 'tolerated' word limit of 60-165 words for Section 9. If the response is below or over this, test takers will automatically score 0 for the section.

Objective, stimulus

Objective	Stimulus
To assess ability to write a short text from own experience, knowledge or imagination	A choice of two topics providing the test taker with the opportunity to give an opinion or reasons

Scores

This item type has a weighting of ten score points.

Written responses (sections 8 and 9) are scored according to **how well** test takers perform against the following criteria:

Range	Has enough language to get by, with sufficient vocabulary to express him/herself with some circumlocution on topics such as family, hobbies and interests, work, travel and current events
Accuracy	Uses reasonably accurately a repertoire of frequently used 'routines' and patterns associated with more predictable situations
Coherence and cohesion	Can link a series of shorter, discrete simple elements into a connected, linear sequence of points
Orthographic control	Can produce continuous writing, which is generally intelligible throughout Spelling, punctuation and layout are accurate enough to be followed most of the time

In addition, performance in this section is scored according to **what** the test taker can do against the following criteria:

Written production

Can write straightforward connected texts on a range of familiar subjects within his/her field of interest, by linking a series of shorter discrete elements into a linear sequence

Summary: written test item type information

Sections	Item types	Objectives	Tasks	Stimulus
Section 1: Listening	3-option multiple choice	To assess ability to understand the gist of short spoken utterances by: - identifying the situation - identifying the speaker's role - identifying the speakers' relationship - identifying the topic - understanding spatial relations - understanding a description - recognizing the function	Listen once to ten short recordings, either monologues or dialogues, and answer a single 3-option multiple choice question or complete a sentence for each. Ten items	Short recordings, one or two speakers Including the following: - transactional conversations - social conversations - public announcements Including the following language functions: - request for goods or services - request for action - request for information - factual information - expression of feelings - offer - invitation - apology
Section 2: Listening and writing	Dictation	To assess ability to understand an extended utterance by transcribing a spoken text	Listen to one person speaking and write exactly what is heard with correct spellings. The extract is played twice, the second time with pauses, giving time to write down word-forword what is heard. One dictation	Instructions, news bulletins, announcements, broadcast features and factual information. The extracts are descriptive and contain relatively formal language
Section 3: Listening	Text, note completion	To assess ability to extract specific information from extended spoken texts	Listen twice to two recordings, either a monologue or dialogue, and complete text or notes for each using the information heard. Ten gaps	One or two speakers giving or exchanging information which requires accurate listening and transcription (e.g., addresses and telephone numbers) Including the following: - transactional conversations - public announcements - recorded messages
Section 4: Reading	Gap fill 3-option multiple choice	To assess ability to understand the purpose, structure and main idea of short written texts	Read five short texts, each containing a gap, and choose which of three answer options is the missing word or phrase. Five gaps	Short authentic-style texts presented with realistic layout and typography. Texts types include: labels, instructions, signs, notices, menus, advertisements and announcements
Section 5: Reading	3-option multiple choice	To assess ability to understand the main ideas in an extended written text	Read a text and answer five questions or complete five sentences from a choice of three answer options. Five questions or gaps	Text types include: newspaper articles, magazine articles, leaflets, brochures or web articles
Section 6: Reading	Open-ended question	To assess ability to understand the main points of short written texts	Read two texts and answer eight questions about them using single words or short answers. Eight questions	Text types include: extended informative text found in newspapers, magazines, leaflets, brochures and website articles
Section 7: Reading	Text, note completion	To assess ability to extract specific information from an extended written text	Read a text and use information from it to fill seven gaps in a second incomplete text or notes. Seven gaps	Text types include: letters, emails, advertisements, newspaper articles, magazines, websites or textbooks

Section 8: Writing	Write correspondence	To assess ability to write a piece of correspondence	Write an email or formal or informal letter based on information given in Section 7. One text (70-90 words)	Instructions which include the purpose of the text, the intended content of the message and the recipient. The task gives the test taker the opportunity to express thoughts, describe experiences, feelings and events
Section 9: Writing	Write text	To assess ability to write a short text from own experience, knowledge or imagination	Write a piece of free writing from a choice of two given topics. The form of the response may be: - factual: blog entry, article, instructions - critical: review, report, essay - analytical: essay, analysis of issue or argument, explanation One text (100-150 words)	A choice of two topics which provides the test taker with the opportunity to give an opinion or reasons

Figure 6. Level 2 (Intermediate) written test item type information

Spoken test

This part of the guide presents a description of the item type within each section of the spoken test. This includes what it tests, what test takers have to do, timing, the item type objective, stimulus information and details on scoring.

Section 10

Speaking

Sustained monologue

Section 10 comprises a *Sustained monologue* item type. It assesses speaking skills. It tests ability to speak continuously about matters of personal information and interest.

PTE General Speaking Test: Level 2

SECTION 10: PERSONAL INFORMATION (1.5 MINUTES)

Now I'd like you to speak on your own for about one minute.

Main prompt 1:

· Tell me about your last holiday.

Follow-up prompts:

- · Where do people usually go for holidays in your country?
- Do you prefer to have an active or relaxing holiday? Why?
- · What do you think about camping holidays?
- Where would you like to go on holiday in the future?

Main prompt 2:

· How interested are you in clothes and fashion?

Follow-up prompts:

- Which clothes are in fashion in your country now?
- · When should young people be allowed to buy their own clothes? Why?
- Which clothes shops are most popular with people of your age? Why?
- · What do you think about shopping online for clothes?

Main prompt 3:

· How important is sport in your life?

Follow-up prompts:

- · Do you prefer playing or watching sport? Why?
- Which sports are most popular in your country?
- · Is there a new sport which you would like to learn?
- What do you think about winter sports?

Main prompt 4:

What do you like about your town or city?

Follow-up prompts:

- How popular is your area with tourists? Why?
- · What facilities are there for young people?
- How could your town / city be improved?
- · Which town or city would you like to visit in the future? Why?

Task

Test takers speak uninterrupted in response to a main prompt posed by the interlocutor (up to 1 minute). Follow-up questions are asked to encourage the test taker to continue talking. Prompts focus on present circumstances, regular and routine activities, past activities and experiences, future plans, tastes and preferences. This section of the test is 1.5 minutes.

Objective, stimulus

Objective	Stimulus	
To assess ability to speak continuously about matters of	Questions may be about:	
personal information and interest	- school or work	
	- possessions (e.g., car, computer)	
	- free time activities (e.g., hobbies, sport)	
	- cultural pursuits (e.g., music, films, books)	

Scores

The score points for speaking are aggregated and contribute up to 25 marks towards the total score over the written and spoken tests of 100 marks.

The test taker is scored on how well they perform over the four speaking sections against the following criteria:

Fluency	
Interaction	Can initiate, maintain and close simple face-to-face conversation on topics that are familiar or of personal interest Can repeat back what someone has said to confirm mutual understanding
Range	Has enough language to get by, with sufficient vocabulary to express him/herself with some hesitation an circumlocutions on topics such as family, hobbies and interests, work, travel and current events
Accuracy	Uses reasonably accurately a repertoire of frequently used 'routines' and patterns associated with more predictable situations
Phonological control	Pronunciation is clearly intelligible even if occasional mispronunciations occur

In addition, performance in this section is scored according to what the test taker can do against the following criteria:

Sustained monologue describing experience Can describe dreams, hopes and ambitions Sustained Can describe events, real or imagined monologue putting a case

Can give straightforward descriptions on a variety of familiar subjects within his/her field of interest Can reasonably fluently relate a straightforward narrative or description as a linear sequence of points Can give detailed accounts of experiences, describing feelings and reactions

Can relate the plot of a book or film and describe his/her reactions

Can briefly give reasons and explanations for opinions, plans and actions

Section 11

Speaking

Discussion

Section 11 is a Discussion item type. It assesses speaking skills. It tests ability to discuss a concrete issue.

SECTION 11: DISCUSSION (2 MINUTES)

Now, we are going to discuss something together. The question is: "Is it good for young people to spend a lot of time on their computers?" What do you think?

(Use the following arguments as appropriate to take an opposing view to that of the test taker)

For spending time on computers

- · They can communicate with their friends safely and easily.
- · It's very useful for learning and school studies.
- It's an important part of life in the 21st century.
- · It's a cheaper form of entertainment than going out.

Against spending time on computers

- · Computers are making young people lazy.
- · It may affect their eyes in the future.
- · Computers prevent people from meeting face to face.
- · It is better to have real-life experiences.

Image displaying interlocutor script and instructions.

Task

Test takers give and support opinions on a topic in response to prompts put by the interlocutor. This section of the test is **2 minutes**.

Objective, stimulus

Objective	Stimulus
To assess ability to discuss a concrete issue	Discussion on a concrete topic about which it is feasible to have equally valid opposing opinions, feelings or ideas. The topic is chosen so that its pros and cons can be expressed using relatively simple, high frequency language (e.g., "I prefer to travel by train because it is quicker.") Example topics include: - town vs. country - preference for types of movies or books - emails vs. letters - preferences for forms of transportation - advantages and disadvantages of mobile phones - DVD at home vs. movie theater - advantages and disadvantages of fast food - beach holiday vs. holiday in the mountains - advantages and disadvantages of the Internet

Scores

The score points for speaking are aggregated and contribute up to 25 marks towards the total score over the written and spoken tests of 100 marks.

The test taker is scored on **how well** they perform over the four speaking sections against the following criteria:

Fluency	Can keep going comprehensibly, even though pausing for grammatical and lexical planning and repair is very evident, especially in longer stretches of free production			
Interaction	Can initiate, maintain and close simple face-to-face conversation on topics that are familiar or of personal interest Can repeat back what someone has said to confirm mutual understanding			
Range	Has enough language to get by, with sufficient vocabulary to express him/herself with some hesitation And circumlocutions on topics such as family, hobbies and interests, work, travel and current events			
Accuracy	Uses reasonably accurately a repertoire of frequently used 'routines' and patterns associated with more predictable situations			
Phonological control	Pronunciation is clearly intelligible even if occasional mispronunciations occur			

In addition, performance in this section is scored according to **what** the test taker can do against the following criteria:

Turn taking	Can initiate, maintain and close simple face-to-face conversation on topics that are familiar or of personal interest
-------------	---

Section 12


Speaking

Describe picture

Section 12 is a *Describe picture* item type. It assesses speaking skills. It tests ability to speak continuously about a picture and interpret some aspect of it.

SECTION 12: PICTURE (1.5 MINUTES)

Now, here is a picture of the inside of a theatre. Please tell me what you can see in the picture. (Hand the picture to the test taker)



(Allow the test taker to speak for about one minute, and then ask this secondary prompt)

Please tell me how the people are feeling and what is going to happen next.

(Retrieve the picture)

Image displaying interlocutor script and instructions, and example pictures given to test takers.

Task

Test takers speak without interruption about a picture in response to a prompt posed by the interlocutor (up to 45 seconds). This is followed by a second instruction to interpret some aspect of the picture. This section of the test is **1.5 minutes**.

Objective, stimulus

Objective	Stimulus
To assess ability to speak continuously about a picture and interpret some aspect of it	A picture showing a scene or a sequence of events, and two questions. The first prompt is always "Tell me what you can see in the picture." The second prompt is an instruction to the test taker to interpret some aspect of the picture or to express a personal reaction to it The picture contains some element that invites comment or interpretation, e.g., a person engaged in an unusual activity or expressing some emotion. It may show alternative possibilities (such as different hobbies or sports) or the before and after states of some process or event

Scores

The score points for speaking are aggregated and contribute up to 25 marks towards the total score over the written and spoken tests of 100 marks.

The test taker is scored on **how well** they perform over the four speaking sections against the following criteria:

Fluency	Can keep going comprehensibly, even though pausing for grammatical and lexical planning and repair is very evident, especially in longer stretches of free production				
Interaction	Can initiate, maintain and close simple face-to-face conversation on topics that are familiar or of personal interest Can repeat back what someone has said to confirm mutual understanding				
Range	Has enough language to get by, with sufficient vocabulary to express him/herself with some hesitation And circumlocutions on topics such as family, hobbies and interests, work, travel and current events				
Accuracy	Uses reasonably accurately a repertoire of frequently used 'routines' and patterns associated with more predictable situations				
Phonological control	Pronunciation is clearly intelligible even if occasional mispronunciations occur				

In addition, performance in this section is scored according to **what** the test taker can do against the following criteria:

Thematic	
Development	

Can reasonably fluently relate a straightforward narrative or description as a linear sequence of points

Section 13

Speaking

Role play

Section 13 comprises a *Role play* item type. It assesses speaking skills. It tests ability to perform and respond to language functions appropriately.

SECTION 13: ROLE PLAY (2 MINUTES)

Now we are going to take part in a role play. Here is a card with the situation on it.

(Hand the card to the test taker. Allow up to 15 seconds to study the card)

Test taker's card

You are going to the theatre with a friend. You are meeting your friend there but you are late. Phone your friend. The examiner is your friend.

- · Apologise and say why you are late.
- · Say when you'll get to the theatre.
- · Ask your friend to collect the tickets.
- · Thank your friend and ring off.

Interlocutor's script

Your friend is waiting for you outside the theatre. You are late. I am your friend.

Ready? I'll start.

Suggested prompts:

- · Hi! You're late. What's happened?
- · Don't worry. What time will you be here?
- · That's plenty of time. I'll wait in the coffee shop.
- · Sure. I'll do it now.
- See you soon. Bye.

(Retrieve the card)

Thank you. That is the end of the test.

Image displaying interlocutor script and instructions, and example role card given to test takers.

Task

Test takers take part in a role play with the interlocutor using a role card with information and instructions. The situation may require the test taker to negotiate a minor difficulty, such as declining an invitation or making a complaint about some routine matter that can be easily rectified. It could involve collaborating to solve a problem or make an arrangement. This section of the test is **2 minutes**.

Objective, stimulus

Objective	Stimulus
To assess ability to perform and respond to language	The interlocutor gives the test taker up to 15 seconds to read
functions appropriately	a role card with:
Including the following language functions:	- an explanation of the situation and the roles
- greeting and leave-taking	- instructions and/or the objective
- asking for things	- visual support where appropriate
- asking for information	
- responding to requests	
- offering, accepting	
- responding to offers	
- thanking	
- giving information	
- apologizing	
- asking for directions	

Scores

The score points for speaking are aggregated and contribute up to 25 marks towards the total score over the written and spoken tests of 100 marks.

The test taker is scored on **how well** they perform over the four speaking sections against the following criteria:

Fluency	Can keep going comprehensibly, even though pausing for grammatical and lexical planning and repair is very evident, especially in longer stretches of free production
Interaction	Can initiate, maintain and close simple face-to-face conversation on topics that are familiar or of personal interest Can repeat back what someone has said to confirm mutual understanding
Range	Has enough language to get by, with sufficient vocabulary to express him/herself with some hesitation and circumlocutions on topics such as family, hobbies and interests, work, travel and current events
Accuracy	Uses reasonably accurately a repertoire of frequently used 'routines' and patterns associated with more predictable situations
Phonological control	Pronunciation is clearly intelligible even if occasional mispronunciations occur

In addition, performance in this section is scored according to **what** the test taker can do against the following criteria:

Sociolinguistic appropriateness

Can perform and respond to a wide range of language functions, using their most common exponents in a neutral register

Summary: spoken test item type information

Sections	Item types	Objectives	Tasks	Stimulus
Section 10: Speaking	Sustained monologue	To assess ability to speak continuously about matters of personal information and interest	(1.5 minutes) Speak uninterrupted in response to a main prompt posed by the interlocutor (up to 1 minute). Follow-up questions are asked to encourage the test taker to continue talking. Prompts focus on present circumstances, regular and routine activities, past activities and experiences, future plans, tastes and preferences	Questions may be about: - school or work - possessions (e.g., car, computer) - free time activities (e.g., hobbies, sport) - cultural pursuits (e.g., music, films, books)
Section 11: Speaking	Discussion	To assess ability to discuss a concrete issue	(2 minutes) Give and support opinions on a topic in response to prompts put by the interlocutor	Discussion on a concrete topic about which it is feasible to have equally valid opposing opinions, feelings or ideas. The topic is chosen so that its pros and cons can be expressed using relatively simple, high frequency language (e.g., "I prefer to travel by train because it is quicker.") Example topics include: - town vs. country - preference for types of movies or books - emails vs. letters - preferences for forms of transportation - advantages and disadvantages of mobile phones - DVD at home vs. movie theater - advantages and disadvantages of fast food - beach holiday vs. holiday in the mountains - advantages and disadvantages of the Internet
Section 12: Speaking	Describe picture	To assess ability to speak continuously about a picture and interpret some aspect of it	(1.5 minutes) Speak without interruption about a picture in response to a prompt posed by the interlocutor (up to 45 seconds). This is followed by a second instruction to interpret some aspect of the picture	A picture showing a scene or a sequence of events, and two questions. The first prompt is always "Tell me what you can see in the picture." The second prompt is an instruction to the test taker to interpret some aspect of the picture or to express a personal reaction to it The picture contains some element that invites comment or interpretation, e.g., a person engaged in an unusual activity or expressing some emotion. It may show alternative possibilities (such as different hobbies or sports) or the before and after states of some process or event

	Role play	To assess ability to perform	(2 minutes)	The interlocutor gives the test taker
		and respond to language	Take part in a role play with	up to 15 seconds to read a role card
		functions appropriately	the interlocutor using a role	with:
		Including the following	card with information and	- an explanation of the situation and
		language functions:	instructions. The situation	the roles
		- greeting and leave-taking	may require the test taker	- instructions and/or the objective
Section 13:		- asking for things	to negotiate a minor	- visual support where appropriate
Speaking		- asking for information	difficulty, such as declining	
opeaning		- responding to requests	an invitation or making a	
		- offering, accepting	complaint about some	
		- responding to offers	routine matter that can be	
		- thanking	easily rectified. It could	
		- giving information	involve collaborating to	
		- apologizing	solve a problem or make an	
		- asking for directions	arrangement	

Figure 7. Level 2 (Intermediate) spoken test item type information

Contact us

You can contact us in the following ways:

- Visit <u>www.pearsonpte.com</u>
- Use our online form for all your enquiries
- Email us at pltsupport@pearson.com
- Telephone us on +44 (0)845 543 0243
- Fax us on +44 (0)20 7010 6611
- Write to us at the Language Testing division of Pearson, 80 Strand, London WC2R ORL, UK

